

F41JPS20XX Range Satin steel

Tilting mirror with safety glass

Supported by a steel panel fixed to the mirror with two stainless steel brackets.

Wall mounting by means of a steel bracket with controlled resistance friction system for tilt.

Safety glass, 5 mm thickness

- Round polished external edge
- Wall fixing by means of a steel bracket
- Tilting mirror up to 8 degrees
- Tilt resistance controlled by means of a friction mechanism
- Support with panel in galvanised steel

Physical data

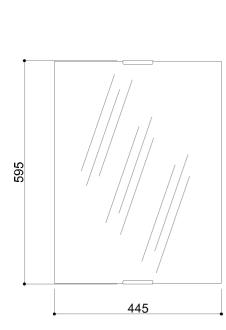
445x73x595 7

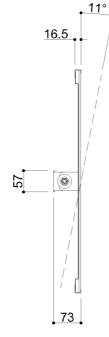
Delivery methods

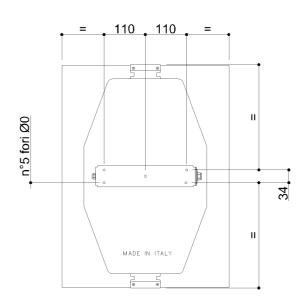
Package

Cardboard package 570x135x720 7,7











F41JPS20XX Range Satin steel

Available colors		Safety tips
		Before installing and using the device, read the instructions for use and especially the safety warnings carefully and follow them. If in doubt, contact the company before using the device.
		Information on use
Materials and finishes Glass	N/A	The device is not affected by the room's temperature, though it must NOT be installed in environments subject to temperatures below 4°C or above 40°C.
Stainless steel	Satin	Do not install in saunas. Not comply with the indicated temperatures may damage the plastic coating of the device.
Steel	Rough	
		Warranty

Warranty If this product fails due to a defect in material or workmanship during the time of periods listed below for each product, Ponte Giulio will replace or repair it free of charge.

Warranty 2 YEARS